

## Analysis on the PM<sub>2.5</sub> Concentration During Heating and Cooking in Cold Rural Areas of Northern China

Xueyan Zhang\*, Bin Chen

Laboratory of Building Environment and New Energy Resources, Dalian University of Technology,  
Dalian, Liaoning 116024, China

\*zxychenggong2008@126.com

**Keywords:** Rural houses; PM<sub>2.5</sub> emissions; Heating systems; Air quality

**Abstract.** In Northern China, most traditional heating systems, heated by mini-stove in the kitchen, usually take agricultural residues as fuels resources. Besides, burning cave under the ground-floor of a rural house is also widely used. Exhausted flue gases from these heating systems contain many harmful components and particulate matters discharge into atmosphere and usually seep into the room, which is crisis for human health. In this paper, the emission process of inhalable particles has been measured during the heating and cooking period in three rural households in Fuxin city, Liaoning province have been investigated. The measurements were correlated to factors such as living habits, indoor air temperature, indoor relative humidity, biomass fuels, and ventilation methods. The indoor PM<sub>2.5</sub> concentration of a rural house is 2 to 4 times more than the secondary limits of 75 $\mu\text{g}/\text{m}^3$  in Chinese standard. The upper and lower ratio of PM<sub>2.5</sub> concentration between kitchen and bedroom respectively are 0.75 and 1.63. In addition, the impact of outdoor wind speed and predominant wind direction on the PM<sub>2.5</sub> emission has been studied.

### Introduction




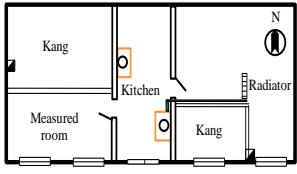
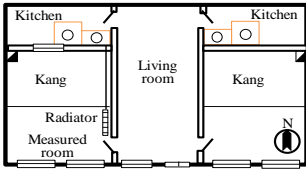
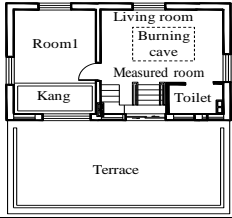



About 3 billion people in developing countries using solid fuels combustion for cooking food and heating rooms such as dung, wood, and agricultural residues [1]. Combustion of these fuels is generally inefficient, producing high levels of particulate matter less than 0.25  $\mu\text{m}$  in size (PM 2.5) and CO [2]. Their toxic effects have been extensively documented [3]. Although many investigations in China have examined the impact of air pollution, these studies have largely been confined to major urban areas, Missing are data for rural areas where combustion of agricultural residue in caves is the major source of heating. Particularly concern of PM 2.5 levels discharged into outdoor atmosphere and flow into the house. This study could fill the pollution research gap.

### Measured houses and conditions

In this study, pollution concentrations of the three typical rural houses in northern china heated by traditional heating systems have been measured. In addition, indoor and outdoor PM<sub>2.5</sub>, PM<sub>10</sub> concentration and CO concentration have been measured and analyzed. These three houses were located in Hapeng location, Fuxin city, Liaoning Province, shown in Table 1. The study period was from Dec.6, 2013 to Dec.7, 2013.

According to the testing requirements in “Ambient Air Quality Standard”(DEP 2012), SHINYEI PM<sub>2.5</sub> Sensor assessment monitors have been used for recording with 10 minutes interval, which have highly testing accuracy about 85%, and broader measurement range from 0  $\mu\text{g}/\text{m}^3$  to 200  $\mu\text{g}/\text{m}^3$ . The CO concentration has been recorded by indoor air quality-TSI7545. The indoor and outdoor temperature and relative humidity have been measured by thermo recorder TR-72U. Before recording, the doors and windows of the room have been closed for more than 24 hours. If the area of one heating room was less than 50 $\text{m}^2$ , the testing point could only be one, and the height of the testing point could be 1.2m.

Table1. Basic information of measured rural houses in Fuxin rural areas (Hapeng location)

Test period	Dec.6, 2013 ~ Dec.7, 2013		
Outdoor climate	Temp: -25~4℃; RH: 20~55%; Velocity: 0.35~1.5m/s; Wind direction: Southeast		
Measured house	1 <sup>#</sup> house	2 <sup>#</sup> house	3 <sup>#</sup> house
Construction time	1996	1994	2006
Photo			
Measured room			
Areas of measured room	20m <sup>2</sup>	18 m <sup>2</sup>	24 m <sup>2</sup>
Heating methods	 Kang	 Kang and radiators	 Burning cave

## Results and discussion

**Factors influencing on the PM<sub>2.5</sub> concentration.** From Fig.1, the concentration of PM<sub>2.5</sub> inside and outside rural houses were 2 to 4 times exceeding the secondary limits in Chinese national standards [4], at about 80% of the total time was exceeding obviously. Since the fuels smoldering, if the sealed property of the heating system is poor, CO and other harmful gases could infiltrate in the heating room. And the indoor and outdoor concentrations of harmful gases could be increased significantly. The higher levels generally occurred at the cooking time on the morning at 06:30 and in the afternoon at 18:00. However, the decline stage of PM<sub>2.5</sub> concentration was from 1:00 to 6:00 during the sleeping stage. The significant differences among these results were mainly occurred due to biomass types and different burning approaches for heating and cooking both hourly and over longer periods during the 24-hour test.

The main influencing factors on the PM<sub>2.5</sub> concentration are summarized as follows: (1) Indoor heating systems in different rural residents are intermittent mode combined with cooking and heating, resulting in a cyclical variation of PM<sub>2.5</sub> concentrations; (2) The impact of indoor thermal environment, relative humidity on PM<sub>2.5</sub> diffusion could be carried out; (3) Various fuel types and combustion process in different energy applications bring out different PM<sub>2.5</sub> concentrations; (4) Residential space layout influencing on the air flow rate and emission process, resulting in a interrelated variation of PM<sub>2.5</sub> concentration between adjacent rooms; (5) Under the condition of ventilation through windows, PM<sub>2.5</sub>concentration of the heating room was greatly influenced by cold air flow rate, air flow path and outdoor PM<sub>2.5</sub> concentration.

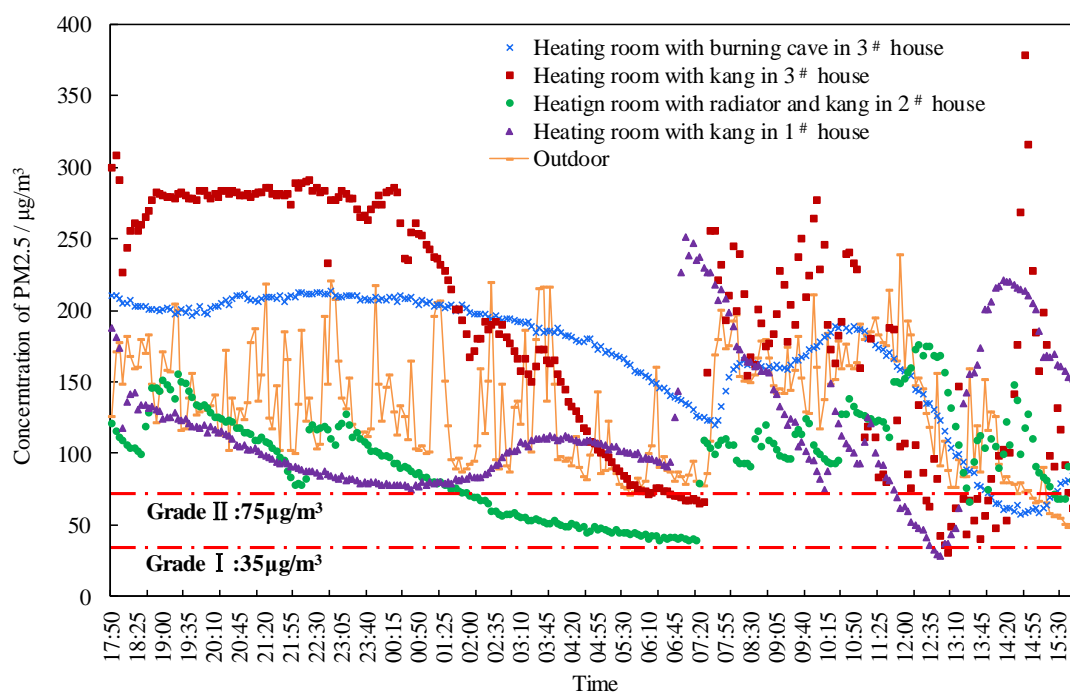


Fig. 1. Variations of PM2.5 concentrations (DEC.6~ DEC.7. 2013)

**Ventilation modes impact on PM2.5 concentration.** During the cooking period about one hour, the mixture of straws and woods were used as fuels, whose combustion mode was full burning, and the combustion efficiency was 100%. From the Fig.2, the variation range of the positive correlation coefficient was from 0.75 to 1.63 between the PM2.5 concentration of a kitchen and which in a bedroom. While ventilation was taken out during cooking period through the door, the variation range of the positive correlation coefficient was from 0.81 to 1.87.

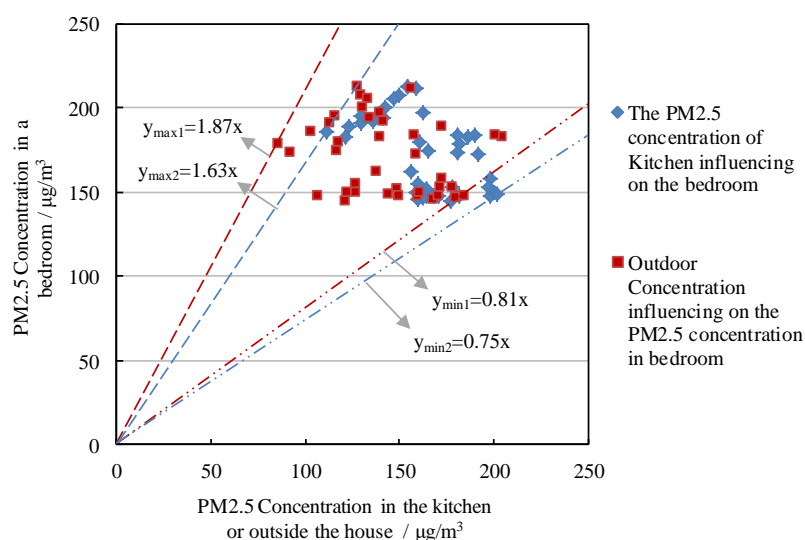


Fig.2 The concentration of PM2.5 in kitchen influencing on which in bedroom (2<sup>#</sup> house in Fig. 1, during the cooking period)

**Variation of outdoor PM2.5 concentration.** As shown in Fig. 3, the PM2.5 concentration is up to 2.72-3.15 mg/m<sup>3</sup>, while the temperature of exhaust gas was 59.3°C, and the heat flux of the heating system was 0.45 L/min. The wind velocity is from 0.5 m/s to 1.5 m/s, and typical chimney diameter is 100mm, the amount of flue gas in heating and cooking is approximately from 14 to 42 m<sup>3</sup>/(h household). PM2.5 emission is from 1.536 million households of Fuxin. Assuming the PM2.5 concentration is 125 µg/m<sup>3</sup>, with the emission from 13 to 41 kg/day and assuming the heating period in winter contains 176 days, the total emission of PM2.5 would be between 2.4 t and 7.2 t per house.

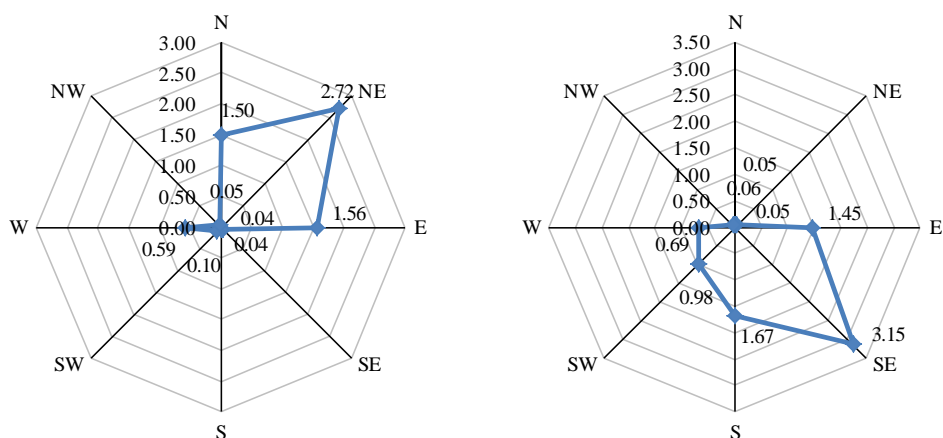


Fig. 3. The impact of predominant wind direction on outdoor PM<sub>2.5</sub> concentration (Unit: mg/m<sup>3</sup>)

As shown in Fig. 4, the PM<sub>2.5</sub> concentration during the cooking period is highest to 3.15 mg/m<sup>3</sup>. The correlation coefficient between PM<sub>2.5</sub> concentration and wind speed is about 0.23.

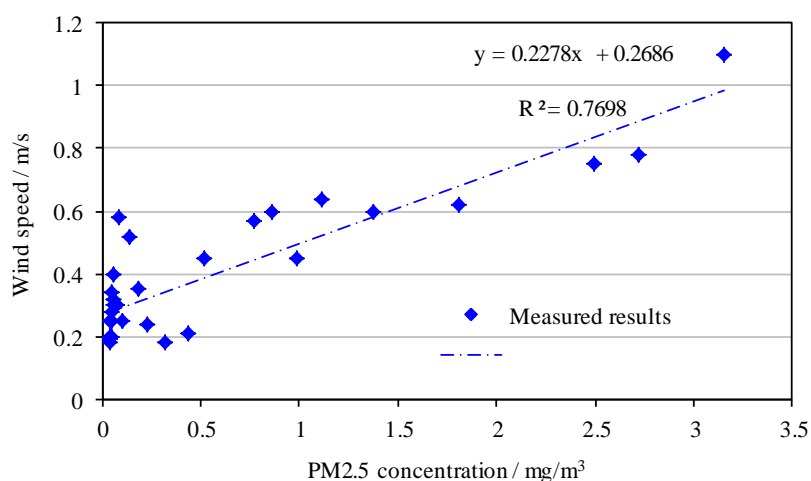


Fig. 4. The impact of wine speed on outdoor PM<sub>2.5</sub> concentration

## Conclusions

Some significant conclusions are as follows: (1) The indoor PM<sub>2.5</sub> concentration of a rural house is 2 to 4 times more than the secondary limits of 75μg/m<sup>3</sup> in Chinese standard. (2) The upper and lower ratio of PM<sub>2.5</sub> concentration between kitchen and bedroom respectively are 0.75 and 1.63. (3) PM<sub>2.5</sub> pollution from the rural area such as Fuxin city surrounding the urban areas could be between 2.4 t and 7.2 t per house. Besides, this problem could not be overlooked.

## Acknowledgements

The work was supported by a NSFC (No.51178073) and a postdoctoral science foundation (No.2015M571306) of China.

## References

- [1] C.L. Li, S.C. Kang, P.F. Chen, et al. (2012). Atmospheric Environment. 59(2012): 207-213.
- [2] C. Armendariz-Arnez, R.D. Edwards, M. Johnson, et al. Atmospheric Environment. 44(2010): 2881-2886.
- [3] Q. Zhang, D.G. Streets, G.R. Carmichael., et al. Atmospheric Chemistry and Physics. 9(2009): 5131-5153.
- [4] Department of environmental protection. Ambient air quality standards (GB3095-2012). First ed., China Environmental Science Press, Beijing, 2012.